

CIN:U73100KA2008PLC045994 | An IAPMO Group – USA Company

Registered Office:

No. 43, PMR Towers, 3rd Floor, Above State Bank of India, Beretena Agrahara, Near Hosa Road Junction, Hosur Main Road, Bangalore – 560 100 Ph: +080 25743042 | www.aquadiagnostics.org | E: askme@IAPMOAquadiagnostics.org GSTIN: 29AAHCAO185G1ZP

TEST REPORT

Report No: AWRTCL/PRTR/ 17361/20-21

Date: 04.06.2020

CUSTOMER DETAILS	SAMPLE DETAILS	TEST DETAILS
	Sample received: 26.05.2020	
Name & Address :	Sample code no: AWRTCL/17361/20-21	Method:
Mr.Umesh Agrawal	Sample Description: VIROL-OXY DISINFECTANT	As agreed
Watch Water INDIA (Watch	Sample Quantity for Testing: 1 Kg Powder	between the
Water Treatment Pvt Ltd.)	Submitted by :M/s. Pure N Safe Pvt Ltd.	Testing
B-11 SHANKAR GARDEN	Date of Analysis started : 25.05.2020	Laboratory and
VIKAS PURI,	Date of Analysis Completed: 04.06.2020	the customer
NEW DELHI - 110018, INDIA	Subcontract : Not Applicable	
	Sample condition when received: Intact	

EXECUTIVE SUMMARY:

A project was taken up to assess Microbial decontamination on surfaces of different material like Plastic, Leather, Laminated Wood, Polished stone, Glass and Metal with induced microbial contamination using Virol-Oxy disinfectant solution. Virol-Oxy disinfectant powder, manufactured by Watch Water GMBH, Germany and marketed by M/s Pure N Safe Pvt Limited was tested at 1.0% solution (5.0 gr in 500 ml of Tap water) for its capability to reduce induced microbial contamination on surfaces with an exposure time of 1 minute duration. The tested disinfectant solution was found to be effective in reducing 10 different microbial species (constituting 8 bacterial species one Mold and one Yeast species) to the tune of ≥99.9999% and ≥99.999% reduction for one Surrogate Virus of bacteriophage.



Report No: AWRTCL/PRTR/ 17361/20-21, Date: 04.06.2020, Page 1 of 8

NABL ACCREDITED LABORATORY | RECOGNIZED BY IAPMO R&T - USA

- 1. The results pertain only to the tested samples and applicable parameters.
- 2. Samples will be disposed after 15 days from the issue of test certificate unless otherwise specified, in case of bacteriological tests,
- the samples will be disposed after 7 days itself from the date of issuing the certificate.
- This report is not to be reproduced either wholly or in parts and cannot be used as evidence in the court of Law and should not be used in any advertising media without prior written permission.
- 4. In case, any recommendation of contents of this certificate is required please contact our office.



CIN:U73100KA2008PLC045994 | An IAPMO Group – USA Company

Registered Office: No. 43, PMR Towers, 3rd Floor, Above State Bank of India, Beretena Agrahara, Near Hosa Road Junction, Hosur Main Road, Bangalore – 560 100 Ph: +080 25743042 | www.aquadiagnostics.org | E: askme@IAPMOAquadiagnostics.org GSTIN: 29AAHCAO185G1ZP

METHODOLOGY:

Two similar surfaces were smeared for an area of 10 cm x 10 cm with 1 ml 24 hr old broth culture of a known microbial species. The contents were allowed to air dry for 10 minutes. One of the surfaces smear was swabbed and transferred to 10 ml of 0.9% physiological saline. Serial dilutions were made and 1 ml inoculum was plated out on selective agars. Incubation was done at 37 $^{\circ}$ C / 24-48 hr. Colonies were enumerated. **This is BEFORE TREATMENT**

The second surface smear was exposed to 1 ml Virol Oxy disinfectant solution by spreading. The contents were allowed for 1 minute treatment. The treated surfaces were swabbed and contents were transferred to 10 ml of 0.9% physiological saline. Serial dilutions were made and 1 ml inoculum was plated out on selective agars. Incubation was done at 37 $^{\circ}$ C / 24-48 hr. Colonies were enumerated. **This is AFTER TREATMENT** Note: Yeast & Mold plates were incubated at 25 $^{\circ}$ C/3-5 days.

% Reduction was calculated by taking microbial counts Before Treatment as reference.

The Tap water used for preparing Virol-Oxy Solution : TDS 413 mg/L, pH: 7.40, *Temperature: : 25 °C*

PICTURE SHOWING SWABBING PROCEDURE ON A POLISHED STONE SURFACE (WITH MICROBIAL CONTAMINATION AND VIROL-OXY TREATMENT)



Report No: AWRTCL/PRTR/ 17361/20-21, Date: 04.06.2020, Page 2 of 8

NABL ACCREDITED LABORATORY | RECOGNIZED BY IAPMO R&T - USA

- Note:
- 1. The results pertain only to the tested samples and applicable parameters.
- 2. Samples will be disposed after 15 days from the issue of test certificate unless otherwise specified, in case of bacteriological tests,
- the samples will be disposed after 7 days itself from the date of issuing the certificate.
- 3. This report is not to be reproduced either wholly or in parts and cannot be used as evidence in the court of Law and should not be used in any advertising media without prior written permission.
- 4. In case, any recommendation of contents of this certificate is required please contact our office.



CIN:U73100KA2008PLC045994 | An IAPMO Group – USA Company

Registered Office:

No. 43, PMR Towers, 3rd Floor, Above State Bank of India, Beretena Agrahara, Near Hosa Road Junction, Hosur Main Road, Bangalore – 560 100 Ph: +080 25743042 | www.aquadiagnostics.org | E: askme@IAPMOAquadiagnostics.org GSTIN: 29AAHCAO185G1ZP

TEST DATA: Microbial reduction with Induced microorganisms on ABS PLASTIC SURFACE

Name of Microorganism	Microbial counts Before Treatment	Microbial counts After Treatment	% Reduction
	60 seconds Exposure		
BACTERIA			
E.coli MTCC 68	5.0x 10 ⁶ cfu/ Swab	NVC/swab	≥99.9999
Pseudomonas aeruginosa MTCC 424	8.0 x 10 ⁶ cfu/ Swab	NVC/swab	≥99.9999
Enterococcus faecalis MTCC 439	5.0 x 10 ⁶ cfu/ Swab	NVC/swab	≥99.9999
Vibrio Cholera MTCC 3906	6.0 x 10 ⁶ cfu/ Swab	NVC/swab	≥99.9999
Salmonella typhimurium MTCC 98	6.0 x 10 ⁶ cfu/ Swab	NVC/swab	≥99.9999
Shigella flexneri MTCC 1457	5.0 x 10 ⁶ cfu/ Swab	NVC/swab	≥99.9999
Clostridium perfringens MTCC 450	7.0 x 10 ⁶ cfu/ Swab	NVC/swab	≥99.9999
Staphylococcus aureus MTCC 87	8.0 x 10 ⁶ cfu/ Swab	NVC/swab	≥99.9999
VIRUS – Bacteriophage			
MS2 phage ATCC15597B1	7.0 x 10⁵pfu/ Swab	NPFU/swab	≥99.999
MOLD			
Aspergillus niger MTCC282	6.0 x 10 ⁶ cfu/ Swab	NVC/swab	≥99.9999
YEAST			
Saccharomyces cerevisiae MTCC 2569	6.0 x 10 ⁶ cfu/ Swab	NVC/swab	≥99.9999

TEST DATA: Microbial reduction with Induced microorganisms on LAMINATED WOOD

Name of Microorganism	Microbial counts	Microbial counts	%
-	BeforeTreatment	After Treatment	Reduction
	<mark>60</mark> :	seconds Exposure	
BACTERIA	7		
E.coli MTCC 68	7.0 x 10 ⁶ cfu/ Swab	NVC/swab	≥99.9999
Pseudomonas aeruginosa MTCC 424	9.0 x 10 ⁶ cfu/ Swab	NVC/swab	≥99.9999
Enterococcus faecalis MTCC 439	6.0 x 10 ⁶ cfu/ Swab	NVC/swab	≥99.9999
Vibrio Cholera MTCC 3906	8.0 x 10 ⁶ cfu/ Swab	NVC/swab	≥99.9999
Salmonella typhimurium MTCC 98	5.0 x 10 ⁶ cfu/ Swab	NVC/swab	≥99.9999
Shigella flexneri MTCC 1457	6.0 x 10 ⁶ cfu/ Swab	NVC/swab	≥99.9999
Clostridium perfringens MTCC 450	6.0 x 10 ⁶ cfu/ Swab	NVC/swab	≥99.9999
Staphylococcus aureus MTCC87	7.0 x 10 ⁶ cfu/ Swab	NVC/swab	≥99.9999
VIRUS – Bacteriophage			
MS2 phage ATCC15597B1	6.0 x 10⁵pfu/ Swab	NPFU/swab	≥99.999
MOLD			
Aspergillus niger MTCC282	6.0 x 10 ⁶ cfu/ Swab	NVC/swab	≥99.9999
YEAST			
Saccharomyces cerevisiae MTCC 2569	7.0 x 10 ⁶ cfu/ Swab	NVC/swab	≥99.9999

Cfu:Colony forming units, Pfu:Plaque forming units, <10 cfu: NVC/Swab:No viable colony/Swab , <10 pfu = NPFU/Swab: No plaque forming unit /Swab

Report No: AWRTCL/PRTR/ 17361/20-21, Date: 04.06.2020, Page 3 of 8 NABL ACCREDITED LABORATORY | RECOGNIZED BY IAPMO R&T – USA

We under take analytical job for water, food, biocidal resins, detergents & sanitizers and soil. We carry out performance evaluation of drinking water treatment units as per NSF/ANSI specifications. Based on performance we can arrange for certification from IAPMO – USA

Note:

1. The results pertain only to the tested samples and applicable parameters.

2. Samples will be disposed after 15 days from the issue of test certificate unless otherwise specified, in case of bacteriological tests,

the samples will be disposed after 7 days itself from the date of issuing the certificate.

3. This report is not to be reproduced either wholly or in parts and cannot be used as evidence in the court of Law and should not be used in any advertising media without prior written permission.

4. In case, any recommendation of contents of this certificate is required please contact our office.



CIN:U73100KA2008PLC045994 | An IAPMO Group – USA Company

Registered Office:

No. 43, PMR Towers, 3rd Floor, Above State Bank of India, Beretena Agrahara, Near Hosa Road Junction, Hosur Main Road, Bangalore – 560 100 Ph: +080 25743042 | www.aquadiagnostics.org | E: askme@IAPMOAquadiagnostics.org GSTIN: 29AAHCAO185G1ZP

TEST DATA: Microbial reduction with Induced microorganisms on POLISHED STONE

Name of Microorganism	Microbial counts	Microbial counts	%
	BeforeTreatment	After Treatment	Reduction
	60 seconds Exposure		
BACTERIA			
E.coli MTCC 68	7.0x 10 ⁶ cfu/ Swab	NVC/swab	≥99.9999
Pseudomonas aeruginosa MTCC 424	5.0 x 10 ⁶ cfu/ Swab	NVC/swab	≥99.9999
Enterococcus faecalis MTCC 439	8.0 x 10 ⁶ cfu/ Swab	NVC/swab	≥99.9999
Vibrio Cholera MTCC 3906	7.0 x 10 ⁶ cfu/ Swab	NVC/swab	≥99.9999
Salmonella typhimurium MTCC 98	9.0 x 10 ⁶ cfu/ Swab	NVC/swab	≥99.9999
Shigella flexneri MTCC 1457	9.0 x 10 ⁶ cfu/ Swab	NVC/swab	≥99.9999
Clostridium perfringens MTCC 450	8x10 ⁶ cfu/ Swab	NVC/swab	≥99.9999
Staphylococcus aureus MTCC 87	8.0 x 10 ⁶ cfu/ Swab	NVC/swab	≥99.9999
VIRUS – Bacteriophage			
MS2 phage ATCC15597B1	7.0 x 10⁵pfu/ Swab	NPFU/ Swab	≥99.999
MOLD			
Aspergillus niger MTCC282	5.0 x 10 ⁶ cfu/ Swab	NVC/swab	≥99.9999
YEAST			
Saccharomyces cerevisiae MTCC 2569	7.0 x 10 ⁶ cfu/ Swab	NVC/swab	≥99.9999

TEST DATA: Microbial reduction with Induced microorganisms on LEATHER

Name of Microorganism	Microbial counts	Microbial counts	%
	BeforeTreatment	After Treatment	Reduction
	60 seconds Exposure		
BACTERIA			
E.coli MTCC 68	8.0x 10 ⁶ cfu/ Swab	NVC/ Swab	≥99.9999
Pseudomonas aeruginosa MTCC 424	6.0 x 10 ⁶ cfu/ Swab	NVC/ Swab	≥99.9999
Enterococcus faecalis MTCC 439	7.0 x 10 ⁶ cfu/ Swab	NVC/ Swab	≥99.9999
Vibrio Cholera MTCC 3906	8.0 x 10 ⁶ cfu/ Swab	NVC/ Swab	≥99.9999
Salmonella typhimurium MTCC 98	5.0 x 10 ⁶ cfu/ Swab	NVC/ Swab	≥99.9999
Shigella flexneri MTCC 1457	7.0 x 10 ⁶ cfu/ Swab	NVC/ Swab	≥99.9999
Clostridium perfringens MTCC 450	6x10 ⁶ cfu/ Swab	NVC/ Swab	≥99.9999
Staphylococcus aureus MTCC 87	7.0 x 10 ⁶ cfu/ Swab	NVC/ Swab	≥99.9999
VIRUS – Bacteriophage			
MS2 phage ATCC15597B1	9.0 x 10 ⁶ pfu/ Swab	NPFU/ Swab	≥99.999
MOLD			
Aspergillus niger MTCC282	6.0 x 10 ⁶ cfu/ Swab	NVC/ Swab	≥99.9999
YEAST			
Saccharomyces cerevisiae MTCC 2569	7.0 x 10 ⁶ cfu/ Swab	NVC/ Swab	≥99.9999

Cfu:Colony forming units, Pfu:Plaque forming units, <10 cfu: NVC/Swab:No viable colony/Swab , <10 pfu = NPFU/Swab: No plaque forming unit /Swab

Report No: AWRTCL/PRTR/ 17361/20-21, Date: 04.06.2020, Page 4 of 8 NABL ACCREDITED LABORATORY | RECOGNIZED BY IAPMO R&T – USA

We under take analytical job for water, food, biocidal resins, detergents & sanitizers and soil. We carry out performance evaluation of drinking water treatment units as per NSF/ANSI specifications. Based on performance we can arrange for certification from IAPMO – USA

Note:

1. The results pertain only to the tested samples and applicable parameters.

2. Samples will be disposed after 15 days from the issue of test certificate unless otherwise specified, in case of bacteriological tests,

the samples will be disposed after 7 days itself from the date of issuing the certificate.

3. This report is not to be reproduced either wholly or in parts and cannot be used as evidence in the court of Law and should not be used in any advertising media without prior written permission.

4. In case, any recommendation of contents of this certificate is required please contact our office.



CIN:U73100KA2008PLC045994 | An IAPMO Group – USA Company

Registered Office:

No. 43, PMR Towers, 3rd Floor, Above State Bank of India, Beretena Agrahara, Near Hosa Road Junction, Hosur Main Road, Bangalore – 560 100 Ph: +080 25743042 | www.aquadiagnostics.org | E: askme@IAPMOAquadiagnostics.org GSTIN: 29AAHCAO185G1ZP

TEST DATA: Microbial reduction with Induced microorganisms on GLASS SURFACE

Name of Microorganism	Microbial counts BeforeTreatment	Microbial counts After Treatment	% Reduction
		seconds Exposure	Reduction
BACTERIA			
E.coli MTCC 68	5.0x 10 ⁶ cfu/ Swab	NVC/ Swab	≥99.9999
Pseudomonas aeruginosa MTCC 424	6.0 x 10 ⁶ cfu/ Swab	NVC/ Swab	≥99.9999
Enterococcus faecalis MTCC 439	7.0 x 10 ⁶ cfu/ Swab	NVC/ Swab	≥99.9999
Vibrio Cholera MTCC 3906	6.0 x 10 ⁶ cfu/ Swab	NVC/ Swab	≥99.9999
Salmonella typhimurium MTCC 98	7.0 x 10 ⁶ cfu/ Swab	NVC/ Swab	≥99.9999
Shigella flexneri MTCC 1457	8.0 x 10 ⁶ cfu/ Swab	NVC/ Swab	≥99.9999
Clostridium perfringens MTCC 450	8 x10 ⁶ cfu/ Swab	NVC/ Swab	≥99.9999
Staphylococcus aureus MTCC 87	8.0 x 10 ⁶ cfu/ Swab	NVC/ Swab	≥99.9999
VIRUS – Bacteriophage			
MS2 phage ATCC15597B1	8.0 x 10⁵pfu/ Swab	NPFU/ Swab	≥99.999
MOLD			
Aspergillus niger MTCC282	7.0 x 10 ⁶ cfu/ Swab	NVC/ Swab	≥99.9999
YEAST			
Saccharomyces cerevisiae MTCC 2569	7.0 x 10 ⁶ cfu/ Swab	NVC/ Swab	≥99.9999

TEST DATA: Microbial reduction with Induced microorganisms on METAL SURFACE

Name of Microorganism	Microbial counts	Microbial counts	%
	BeforeTreatment	After Treatment	Reduction
	<mark>60</mark>	seconds Exposure	
BACTERIA		-	
E.coli MTCC 68	9.0x 10 ⁶ cfu/ Swab	NVC/ Swab	≥99.9999
Pseudomonas aeruginosa MTCC 424	8.0 x 10 ⁶ cfu/ Swab	NVC/ Swab	≥99.9999
Enterococcus faecalis MTCC 439	8.0 x 10 ⁶ cfu/ Swab	NVC/ Swab	≥99.9999
Vibrio Cholera MTCC 3906	5.0 x 10 ⁶ cfu/ Swab	NVC/ Swab	≥99.9999
Salmonella typhimuriumMTCC 98	5.0 x 10 ⁶ cfu/ Swab	NVC/ Swab	≥99.9999
Shigella flexneri MTCC 1457	8.0 x 10 ⁶ cfu/ Swab	NVC/ Swab	≥99.9999
Clostridium perfringens MTCC 450	7x10 ⁶ cfu/ Swab	NVC/ Swab	≥99.9999
Staphylococcus aureus MTCC 87	7.0 x 10 ⁶ cfu/ Swab	NVC/ Swab	≥99.9999
VIRUS – Bacteriophage			
MS2 phage ATCC15597B1	7.0 x 10⁵pfu/ Swab	NPFU/ Swab	≥99.999
MOLD			
Aspergillus niger MTCC282	6.0 x 10 ⁶ cfu/ Swab	NVC/ Swab	≥99.9999
YEAST			
Saccharomyces cerevisiae MTCC 2569	7.0 x 10 ⁶ cfu/ Swab	NVC/ Swab	≥99.9999

Cfu:Colony forming units, Pfu:Plaque forming units, <10 cfu: NVC/Swab:No viable colony/Swab , <10 pfu = NPFU/Swab: No plaque forming unit /Swab

Report No: AWRTCL/PRTR/ 17361/20-21, Date: 04.06.2020, Page 5 of 8 NABL ACCREDITED LABORATORY | RECOGNIZED BY IAPMO R&T – USA

We under take analytical job for water, food, biocidal resins, detergents & sanitizers and soil. We carry out performance evaluation of drinking water treatment units as per NSF/ANSI specifications. Based on performance we can arrange for certification from IAPMO – USA

Note:

1. The results pertain only to the tested samples and applicable parameters.

2. Samples will be disposed after 15 days from the issue of test certificate unless otherwise specified, in case of bacteriological tests,

the samples will be disposed after 7 days itself from the date of issuing the certificate.

3. This report is not to be reproduced either wholly or in parts and cannot be used as evidence in the court of Law and should not be used in any advertising media without prior written permission.

4. In case, any recommendation of contents of this certificate is required please contact our office.



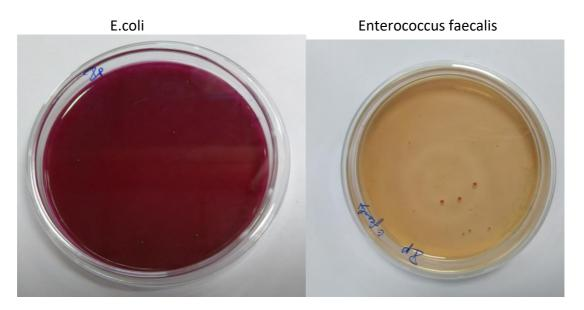


CIN:U73100KA2008PLC045994 | An IAPMO Group – USA Company

Registered Office:

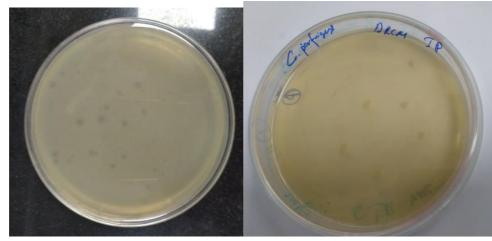
No. 43, PMR Towers, 3rd Floor, Above State Bank of India, Beretena Agrahara, Near Hosa Road Junction, Hosur Main Road, Bangalore – 560 100 Ph: +080 25743042 | www.aquadiagnostics.org | E: askme@IAPMOAquadiagnostics.org GSTIN: 29AAHCAO185G1ZP

COLONY CHARACTERISTICS OF MICROROGANISMS USED FOR THE STUDIES



MS2 phage

Clostridium perfringens



Report No: AWRTCL/PRTR/ 17361/20-21, Date: 04.06.2020, Page 6 of 8

NABL ACCREDITED LABORATORY | RECOGNIZED BY IAPMO R&T - USA

- Note:
- 1. The results pertain only to the tested samples and applicable parameters.
- 2. Samples will be disposed after 15 days from the issue of test certificate unless otherwise specified, in case of bacteriological tests,
- the samples will be disposed after 7 days itself from the date of issuing the certificate.
- This report is not to be reproduced either wholly or in parts and cannot be used as evidence in the court of Law and should not be used in any advertising media without prior written permission.
- 4. In case, any recommendation of contents of this certificate is required please contact our office.



CIN:U73100KA2008PLC045994 | An IAPMO Group – USA Company

Registered Office:

No. 43, PMR Towers, 3rd Floor, Above State Bank of India, Beretena Agrahara, Near Hosa Road Junction, Hosur Main Road, Bangalore – 560 100 Ph: +080 25743042 | www.aquadiagnostics.org | E: askme@IAPMOAquadiagnostics.org GSTIN: 29AAHCAO185G1ZP

Vibrio cholera

COLONY CHARACTERISTICS OF MICROROGANISMS USED FOR THE STUDIES

Pseudomonas aeruginosa



Aspergillus niger

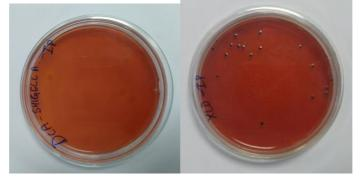
Saccharomyces cerevisiae

Staphylococcus aureus



Shigella flexneri

Salmonella typhimurium



Report No: AWRTCL/PRTR/ 17361/20-21, Date: 04.06.2020, Page 7 of 8

NABL ACCREDITED LABORATORY | RECOGNIZED BY IAPMO R&T - USA

- Note:
- 1. The results pertain only to the tested samples and applicable parameters.
- 2. Samples will be disposed after 15 days from the issue of test certificate unless otherwise specified, in case of bacteriological tests,
- the samples will be disposed after 7 days itself from the date of issuing the certificate.
- This report is not to be reproduced either wholly or in parts and cannot be used as evidence in the court of Law and should not be used in any advertising media without prior written permission.
- 4. In case, any recommendation of contents of this certificate is required please contact our office.



CIN:U73100KA2008PLC045994 | An IAPMO Group – USA Company

Registered Office:

No. 43, PMR Towers, 3rd Floor, Above State Bank of India, Beretena Agrahara, Near Hosa Road Junction, Hosur Main Road, Bangalore – 560 100 Ph: +080 25743042 | www.aquadiagnostics.org | E: askme@IAPMOAquadiagnostics.org GSTIN: 29AAHCAO185G1ZP

RESULTS & CONCLUSION:

The test data obtained from various tests conducted using 1.0% solution of Virol-Oxy disinfectant to decontaminate the different surfaces having contamination of know microbial cultures reveals that Virol Oxy is effective in 60 seconds exposure to bring about at least 99.999% reduction of MS2 phage surrogate virus and at least 99.999% reduction of bacteria, Yeast and Mold species.

MICROBIOLOGICAL MEDIA USED

Name of Microorganism	Growth Media used
BACTERIA	
E.coli MTCC 68	M Endo agar medium
Pseudomonas aeruginosa MTCC 424	Cetrimide agar medium
Enterococcus faecalis MTCC 439	Slanetz Bartely agar medium
Vibrio Cholera MTCC 3906	Thiosulphate Citrate Bile slats sucrose agar medium
Salmonella typhimurium MTCC 98	Xylose Lysine Dextrose agar medium
Shigella flexneri MTCC 1457	Deoxycholate Citrate agar
Clostridium perfringens MTCC 450	Differential reinforced clostridial agar
Staphylococcus aureus MTCC 87	Baired parker agar
VIRUS – Bacteriophage	
MS2 phage ATCC15597B1	Tryptone Soya agar
MOLD	
Aspergillus niger MTCC282	Chloramphenicol Yeast Glucose agar
YEAST	
Saccharomyces cerevisiae MTCC 2569	Chloramphenicol Yeast Glucose agar

IMPORTANT

ANALYTICAL METHODS: Standard Methods from IS, APHA and USEPA published documents. **CHEMICALS:** All chemicals used are Analytical grade.

LAB EQIPMENT: All equipment used, as applicable, are calibrated by NABL accredited laboratories **WATER**: Reagent grade water

MICROBIAL CULTURES: MTCC and ATCC standard cultures

Dr S.MURALIDHARA RAO Head – Laboratory

Report No: AWRTCL/PRTR/ 17361/20-21, Date: 04.06.2020, Page 8 of 8

00-----End of the Test Report -----00

NABL ACCREDITED LABORATORY | RECOGNIZED BY IAPMO R&T - USA

- Note:
- 1. The results pertain only to the tested samples and applicable parameters.
- 2. Samples will be disposed after 15 days from the issue of test certificate unless otherwise specified, in case of bacteriological tests,
- the samples will be disposed after 7 days itself from the date of issuing the certificate.
- This report is not to be reproduced either wholly or in parts and cannot be used as evidence in the court of Law and should not be used in any advertising media without prior written permission.
- 4. In case, any recommendation of contents of this certificate is required please contact our office.